



**Every Gate** 











Profelmnet has been active in Greece since 1984, as a pione er company in

the study, design, development and production of control boards and remote controls for a wide range of applications such as:

**Swing and Sliding gates** 

**Garage gates** 

**Access bars** 

House and store rolling shutters

**Awnings** 

Our long experience in

the construction industry, our skilled technical staff and the quality control applied at all stages of production ensure a 10-year guarantee for the products we manufacture



Technical Support



10 years warranty



**We Know How** 



### 86T

#### 4-channel remote 86T, 433,92MHz



86T is a 4-channel remote at frequency 433.92MHz. It is elegant, ergonomic, robust.

Its special design protects it from unnecessary and accidental presses.

Its construction material provides high mechanical resistance.

Battery replacement is easy and safe.



















#### **Technical Characteristics**

- 4 channels
- Battery 12V -battery type 23A
- Manufactured material is Fiber Plastic
- Soft touch buttons
- Easy programmiing
- Protective rubber for the board and remote
- Working temperature-20°C 60°C





## 86T

### 4-channel remote 86T, 433,92MHz



#### 2 remotes in 1!

Rolling and fixed code Copier together!





AVAILABLE CODES	CODIFICATION	LED LIGHT
PS 86T	FIXED CODE + COPIER	RED
PSR 86T	ROLLING CODE + COPIER	GREEN
PN 86T	PN ROLLING CODE + COPIER	BLUE

### **LP-56T**



#### 4-channel remote LP-56T, 433,92MHz

With the LP-56T remote, the user can select the desired encoding themselves. Fixed Code, Fixed Code Copier, Scrolling Code in 1 LP-56T!







#### **TECHNICAL CHARACTERISTICS**

- 4 push buttons 4 channel capability
- Power supply 2X3V battery type CR2016 (X2)
- User selectable coding
- Operating temperature -20°C 60°C
- Strong to hold, made of ABS plastic shell

Ability to print the bra nd name either on the front or the back of the remote!!!!



### **LP-56T**

### 4 channels remote LP-56T, 433,92MHz



The LP-56T is the remote that makes you forget about external receivers and different controls.

Elegant, rugged in its grip, with durability to stand the test of time.

Available in 2 different colors.



By pressing the top 2 buttons of the remote, the user selects the encoding they want, according to the table below.

The smart remote that has the ability to work with 2 different encodings at the same time!

remote LED COLOR	SELECTED ENCODING	remote BUTTONS SUPPORTING THE SELECTED ENCODING
WHITE	ROLLING CODE - PSR	1,2,3,4
RED	FIXED CODE + COPIER	1,2,3,4
BLUE	ROLLING CODE - PN	1,2,3,4
GREEN	PROFELMNET ROLLING CODE	1,2,3,4
PURPLE	ROLLING CODE - PSR	1,2 3,4
	ROLLING CODE - PN	
LIGHTBLUE/CYAN	FIXED CODE +COPIER	1,2
		3,4
	ROLLING CODE - PSR	
YELLOW	ROLLING CODE - PN	1,2
		3,4

### **46T**

### 433,92MHz rolling code remote



The 46T is a 4-channels remote, 433,92MHz and is available in 3 different Profelmnet codifications.

Durable in use and easy to use.

Suitable for use with up to 4 different channels.





•4 push buttons - 4 channel capability

- Power supply 6V battery CR2016
- •Operating temperature -20°C 60°C
- •Small size, made of ABS plastic shell







AVAILABLE CODES	PS-46T	PSR-46T	PN-46T
CODIFICATION	FIXED	ROLLING	ROLLING PN
FREQUENCY	433.92 MHz	433.92 MHz	433.92 MHz





### PSR-38T

### 433,92MHz rolling code remote



PSR-38T is a keeloq rolling remote of 433,92MHz frequency. Elegant in design and durable in use thanks to its built-in protector. It has two batteries for longer life. Suitable for use with up to 3 different channels.



#### **TECHNICAL CHARACTERISTICS**

- •3 buttons 3 channel capability
- •6V power supply 2 3V CR2016 batteries
- •Operating temperature -20°C 60°C
- •Small size, made of ABS plastic shell





### **PSR-15T**

#### 433,92MHz rolling code remote

The PSR-15T is a keeloq rolling code remote of 433,92MHz frequency. Durable in use and easy to use. Suitable for use with up to 3 different channels



- •2 push buttons 2 channel capability
- Power supply 12V battery LR23A
- •Operating temperature -20°C 60°C
- •Small size, made of ABS plastic shell





### PSR-25T

#### 433,92MHz rolling code remote



The PSR-25T is a keeloq rolling code remote of 433,92 MHz frequency. Its outer cap protects the buttons from unnecessary presses.

Metallic and elegant.

Suitable for use with up to 3 different channels.



#### **TECHNICAL CHARACTERISTICS**

- 2 push buttons 2 channel capability
- •Power supply 12V LR23A battery
- •Operating temperature -20°C 60°C
- •Small size, made of ABS plastic shell





**S-18T** 

### 433,92MHz rolling code remote

The S-18T is a keeloq rolling code remote, frequency 433,92MHz.

Its size and design makes it special and unique.

It has two batteries for longer life. Suitable for use with

up to 3 different channels.

- 3 buttons 3 channel capability
- •6V power supply 2 3V CR2016 batteries
- •Operating temperature -20°C 60°C
- •Small size, made of ABS plastic shell









### PSD-36T

### 433,92 MHz fixed code replicator remote



The PSD-36T is a 433,92 MHz fixed code remote.

It is used as a replication remote, with easy copying process & deletion. The red button gives it a distinctive image. It has two batteries for longer life. Suitable for use of up to 4 different channels.



#### **TECHNICAL CHARACTERISTICS**

- •4-button 4 channel capability
- •6V power supply 2 3V CR2016 batteries
- •Operating temperature -20°C 60°C
- •Small size, made of ABS plastic shell





### PRD-26T

#### 280-330 MHz fixed code replicator remote

The PRD-26T is a fixed code remote, with frequency of 280 - 330 MHz. It is used as a replicator remote, with an easy replication and deletion procedure. It is suitable for use with up to 4 different channels.






- 4 push buttons 4 channel capability
- Power supply 12V LR27A battery
- Operating temperature -20°C 60°C
- Small size, made of ABS plastic shell







### **34RW**

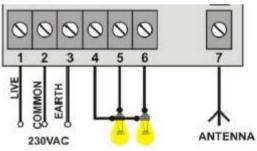
### **Control board for lights 230V**



The 34RW is a wireless light management control board for domestic or industrial use. It has the ability to manage two lighting zones, each of which has the capacity to consume up to 1000 watts. Easy to use and install.



TECHNICAL CHARACTERISTICS	34RW
POWER SUPPLY	230 VAC
TRANSMISSION FREQUENCY	433.92 MHz
MEMORY BOARD	150/channel
TEMPERATURE	-20°C + 60°C
SHELL DIMENSIONS	93X62X38 mm



AVAILABLE CODES	PS-34RW	PSR-34RW	PN-34RW
ENCODING	FIXED	ROLLING	ROLLING PN
FREQUENCY	433.92 MHz	433.92 MHz	433.92 MHz
COMPATIBLE REMOTE CONTROLS	PSD - 36T PS - 46T LP-5T	PSR - 15T PSR - 38T PSR - 25T S - 18T PSR - 46T LP-56T	PN - 46T LP-56T





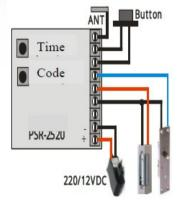
The 3520 is a control board system which is suitable for remote control of all types of 12 VDC electric locks. It is used in all types of electric locks, carp, gate, or magnetic lock. It does not include a power supply.







TECHNICAL CHARACTERISTICS	3520
POWER SUPPLY	12 VDC
TRANSMISSION FREQUENCY	433.92 MHz
MEMOMY BOARD	300
TEMPERATURE	-20°C + 60°C
SHELL DIMENSIONS	93X62X38 mm



AVAILABLE CODES	PS-3520	PSR-3520	PN-3520
ENCODING	ΣΤΑΘΕΡΗ	KYAIOMENH	KY/IOMENH PN
FREQUENCY	433.92 MHz	433.92 MHz	433.92 MHz
COMPATIBLE REMOTE CONTROLS	PSD - 36T PS - 46T LP-56T	PSR - 15T PSR - 38T PSR - 25T S - 18T PSR - 46T LP-56T	PN - 46T LP-56T

#### Control board for domestic/industrial roller shutters 230VAC

The 3020 is suitable for domestic or industrial roller motors up to 1000 watts. Upgraded in design, with modern construction materials. It has an external push button and is simple to install. Its small size gives installation flexibility.


















TECHNICAL CHARACTERISTICS	3020
POWER SUPPLY	230 VAC
TRANSMISSION FREQUENCY	433.92 MHz
MEMORY BOARD	300
TEMPERATURE	-20°C + 60°C
DIMENSIONS	93X62X38 mm



AVAILABLE CODES	PS-3020	PSR-3020	PN-3020
ENCODING	FIXED	ROLLING	ROLLING PN
FREQUENCY	433.92 MHz	433.92 MHz	433.92 MHz
COMPATIBLE REMOTE CONTROLS	PSD - 36T PS - 46T LP-56t	PSR - 15T PSR - 38T PSR - 25T S - 18T PSR - 46T LP-56T	PN - 46T LP-56T

### Control board for domestic rolling shutters 230VAC

CONTROL PANELS

The 3025 is suitable for rolling shutter motors of up to 500 watts. Small in size, to be placed inside the rolling shutter box. Ideal for any installation condition.












We welcome the new hardware technology of control board control board Power Supply Without transformers!

TECHNICAL CHARACTERISTICS	3025
POWER SUPPLY	230 VAC
MAXIMUM MOTOR POWER	500 WATT
TRANSMISSION FREQUENCY	433.92 MHz
MAXIMUM NUMBER OF REMOTES	300
EXTERNAL BUTTON	•
ADJUSTABLE TRAVEL TIME	PRE- ADJUSTED TO 2 MINUTES
DUAL- CHANNEL CONTROL FUNCTION	<b>✓</b>
DEADMAN CONTROL FUNCTION	•
OPERATIONAL TEMPERATURE	-20°C + 60°C
SHELL DIMENSIONS	135X100X44 mm



### Control board for domestic rolling shutters 230VAC

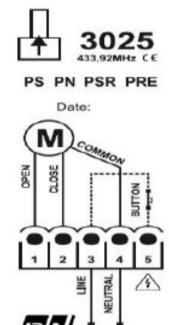
CONTROL PANELS

The control board memory can accept up to 300 remote controls. Reliable and resistant to time. Transmission frequency 433.92 MHz.











AVAILABLE CODES	PS-3025	PSR-3025	PN-3025	PRE-3025
ENCODING	FIXED	ROLLING	ROLLING PN	15 CHANNEL
FREQUENCY	433.92 MHz	433.92 MHz	433.92 MHz	433.92 MHz
COMBATIBLE REMOTES	PSD - 36T PS - 46T LP-56T	PSR - 15T PSR - 38T PSR - 25T S - 18T PSR - 46T LP-56T	LP-56T PN - 46T	PRE-15

### Sliding gate or rolling shutter control board 230 VAC

The 3423 is a sliding and rolling shutter control board. It is suitable for sliding

gate or roller shutter motors for domestic or industrial use of up to 1200 watts. Modernized in its construction with a state-of-the-art processor.

CONTROL PANELS

ZONTROE PAINE

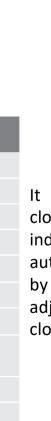












It has a photocell input, automatic closing, external push button, LED indicators for photocell operation and automatic change of motor direction by switch selection. Possibility to adjust travel time and automatic closing from 1-180 seconds.

TECHNICAL CHARACTERISTICS	3423
POWER SUPPLY	230 VAC
MAXIMUM MOTOR POWER	1200 WATT
TRANSMISSION FREQUENCY	433.92 MHz
MAXIMUM NUMBER OF REMOTES	300
EXTERNAL BUTTON	•
ADJUSTABLE TRAVEL TIME	1-180 sec
PHOTOCELL INPUT	•
DOUBLE ADJUSTABLE AUTOMATIC CLOSING	1-180 sec
AUTOMATIC PEDESTRIAN MODE	<b>✓</b>
LIGHT	<b>✓</b>
OPRETIONAL TEMPERATURE	-20°C + 60°C
SHELL DIMESNIONS	135X100X44 mm

### Sliding gate or rolling shutter control board 230 VAC

CONTROL PANELS

The control board's memory can accept up to 300 remote controls. Reliable and resistant to time. Transmission frequency 433.92 MHz.



AVAILABLE CODES	PS-3423	PSR-3423	PN-3423
ENCODING	FIXED	ROLLING	ROLLINGPN
FREQUENCY	433.92 MHz	433.92 MHz	433.92 MHz
COMBATIBLKE REMOTES	PSD - 36T PS - 46T LP-56T	PSR - 15T PSR - 38T PSR - 25T S - 18T PSR - 46T LP-56T	LP-56T PN - 46T



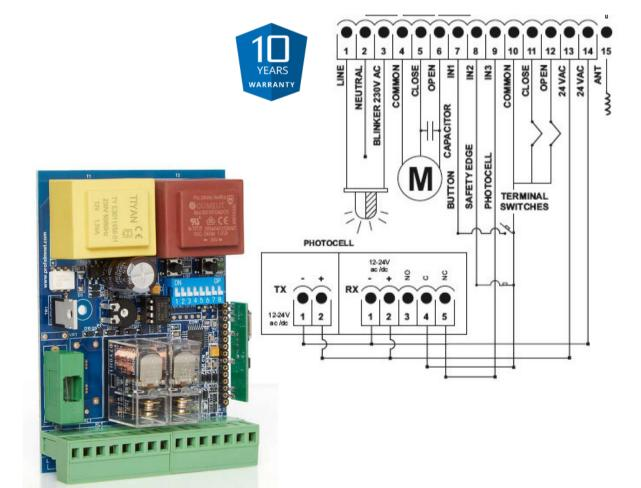




#### WIRING DIAGRAM







#### Control board for sliding gate, barrier 230VAC



The 3433 is a control board for sliding gate and barrier. Suitable for motors up to 1200 watts. Sophisticated in its construction design, using the latest materials.









TECHNICAL CHARACTERISTICS	3433
POWER SUPPLY	230 VAC
MAXIMUM MOTOR POWER	1200 WATT
TRANSMISSION FREQUENCY	433.92 MHz
MAXIMUM NUMBER OF REMOTES	300
EXTERNAL BUTTON	✓
ADJUSTABLE TRAVEL DURATION	1-180 sec
PHOTOCELL INPUT	<b>✓</b>
DOUBLE ADJUSTABLE AUTOMATIC CLOSING	1-180 sec
AUTOMATIC PEDESTRIAN MODE	✓
LIGHT	<b>✓</b>
OPERATIONAL TEMPERATURE	-20°C + 60°C
SHELL DIMENSIONS	135X100X44 mm

It has an external button, input for photocell, automatic closing, terminal switches, operation LEDs for photocell and terminal switches. It also has a brake function, slow motion adjustment and automatic motor speed change via a switch. The motor power is adjusted by the control board trimmer.

### Control board for sliding gate, barrier 230VAC















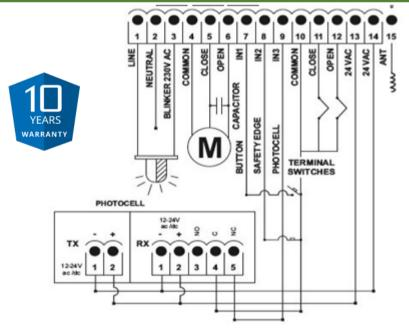




AVAILABLE CODES	PS-3433	PSR-3433	PN-3433
ENCODING	FIXED	ROLLING	ROLLING PN
FREQUENCY	433.92 MHz	433.92 MHz	433.92 MHz
COMBATIBLE REMOTES	PSD - 36T PS - 46T LP-56T	PSR - 15T PSR - 38T PSR - 25T S - 18T PSR - 46T LP-56T	PN - 46T LP-5T

#### WIRING DIAGRAM





functions.

#### Control board for 2 motors 230VAC










The 3414 is a complete control board system suitable for the simultaneous operation of two motors. It is intended for double sliding or opening gates, as well as double access control bars. Sophisticated in its construction design, with state-of-the-art materials and state-of-the-art processor. Suitable for motors up to 2400 watts in total. Reliable, powerful, easy to program its



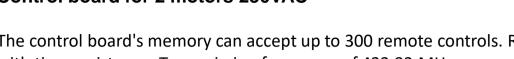


TECHNICAL CHARACTERISTICS	3414
POWER SUPPLY	230 VAC
MAXIMUM MOTOR POWER	2400 WATT total
TRANSMISSION FREQUENCY	433.92 MHz
MAXIMUM NUMBER OF REMOTES	300
EXTERNAL BUTTON	<b>✓</b>
ADJUSTABLE TRAVEL DURATION	1-180 sec
PHOTOCELL INPUT	<b>~</b>
DOUBLE ADJUSTABLE AUTOMATIC CLOSING	1-180 sec
AUTOMATIC PEDESTRIAN MODE	•
BEACON-LIGHT	•
FUNCTIONAL TEMPERATURE	-20°C + 60°C
CELL DIMENSIONS	119X30X35 mm

It has external pushbuttons, input for two photocells with 12V or 24V power supply, slow motion, terminal switches, delay between two sheets, pedestrian mode, lighthouse/light output and socket for electric lock up to 5A. The power adjustment of the motors is carried out by the trimmer of the control board system.

### Control board for 2 motors 230VAC

The control board's memory can accept up to 300 remote controls. Reliable with time resistance. Transmission frequency of 433.92 MHz.





AVAILABLE CODES	PS-3414	PSR-3414	PN-3414
ENCODING	FIXED	ROLLING	ROLLINGPN
FREQUENCY	433.92 MHz	433.92 MHz	433.92 MHz
COMBATIBLE REMOTES	PSD - 36T PS - 46T LP-56T	PSR - 15T PSR - 38T PSR - 25T S - 18T PSR - 46T LP-56T	PN - 46T LP-56T









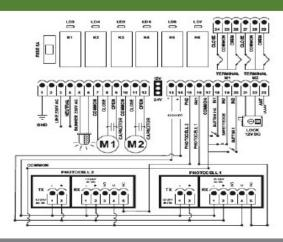






#### WIRING DIAGRAM





### LCD control board rolling shutters, sliding gates, barriers 230 VAC

The 4033 belongs to the Profelmnet 40 series of control board systems with

LCD display. A combination of technology, innovation and upgraded functions. The 4033 is a control board suitable for industrial roller shutters, sliding gates,

sliding bars as well as single-leaf swing gates.





TECHNICAL CHARACTERISTICS	4033
POWER SUPPLY	230 VAC
MAXIMUM MOTOR POWER	1200 WATT
TRANSMISSION FREQUENCY	433.92 MHz
MAXIMUM NUMBER OF REMOTES	300
LOCKING PIN	✓
ADJUSTABLE TRAVEL DURATION	1-180 sec
PHOTOCELL INPUT	✓
PEDESTRIAN MODE	✓
BREAK CHOICE	✓
SLOW MOTION MODE	✓
AUTOMATIC CLOSING	1-180 sec
SAFETY CONTACT	✓
BEACON-LIGHT	<b>✓</b>
OPERATIONAL TEMPERATURE	-20°C + 60°C
SHELL DIMENSIONS	9.5cm X 4.5cm X13cm















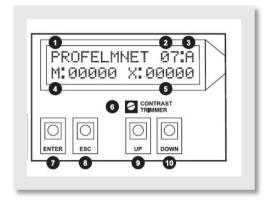
### LCD control board rolling shutters, sliding gates, barriers 230 VAC



The control board's memory can accept up to 300 remote controls. Transmission frequency 433,92MHz.



# 



The 4033 has an LCD display through which the user can select all the settings and programming of the control board functions, easily and quickly. The user has the ability to customize the control board as they wish according to the conditions of their installation.

The user can use the control board's locking PIN for maximum security.

#### LCD one motor control board 24VDC

CONTROL PANELS

The 4050 belongs to the Profelmnet 40 series of control board systems with LCD display. A combination of technology, innovation and upgraded functions. The 4050 is a control board suitable for sliding gates, overhead garage gates, overhead bars as well as single leaf swinging gates with 24VDC power supply motor.















**TECHNICAL CHARACTERISTICS** 

**POWER EUPPLY** 

LOCKING PIN

PHOTOCELL INPUT

**BREAK CHOICE** 

SAFETY CONTACT

SHELL DIMENSIONS

LIGHT

**MAXIMUM MOTOR POWER** 

TRANSMISSION FREQUENCY

**MAXIMUM NUMBER OF REMOTES** 

ADJUSTABLE TRAVEL DURATION

AMBEROSTOP SENSITIVITY

**OPERATIONAL TEMPERATURE** 

SLOW MOTION MODE
AUTOMATIC CLOSING



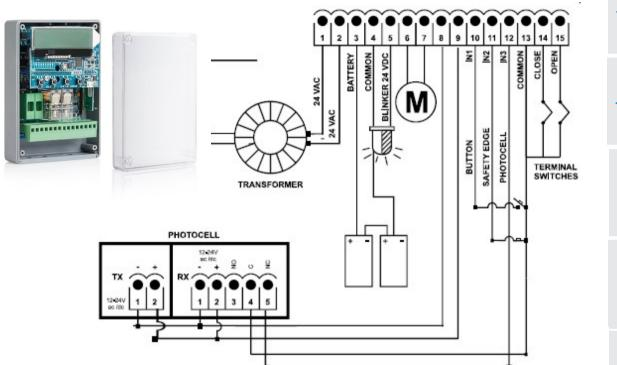
#### LCD one motor control board 24VDC



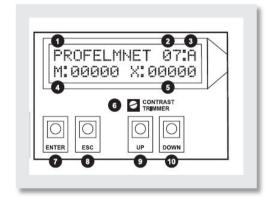
The control board's memory accepts up to 300 remote controls. Transmission frequency 433.92MHz.



#### WIRING DIAGRAM







The 4050 has an LCD screen through which the user can select all the settings and programming of the control board functions, easily and quickly. The user has the ability to customize the control board as they wish according to the conditions of their installation.

The user can use the control board's locking PIN for maximum security.

#### LCD control board 2 motors 230 VAC

CONTROL PANELS

















The 4114 belongs to the Profelmnet 40 series of control board systems with LCD display. A combination of technology, innovation and upgraded functions. The 4114 is a control board suitable for the simultaneous operation of 2 motors. It is intended for double sliding or swinging gates as well as double access control

TECHNICAL CHARACTERISTICS	4114
POWER EUPPLY	230 VAC
MAXIMUM MOTOR POWER	2400 WATT στο σύνολο
TRANSMISSION FREQUENCY	433.92 MHz
MAXIMUM NUMBER OF REMOTES	300
LOCKING PIN	<b>✓</b>
ADJUSTABLE TRAVEL DURATION	1-180 sec
PHOTOCELL INPUT	<b>✓</b>
AMBEROSTOP SENSITIVITY	<b>✓</b>
BREAK CHOICE	<b>✓</b>
SLOW MOTION MODE	<b>✓</b>
AUTOMATIC CLOSING	1-180 sec
SAFETY CONTACT	<b>✓</b>
LIGHT	<b>✓</b>
OPERATIONAL TEMPERATURE	-20°C + 60°C
SHELL DIMENSIONS	11,9cm X 3.5cm X3cm

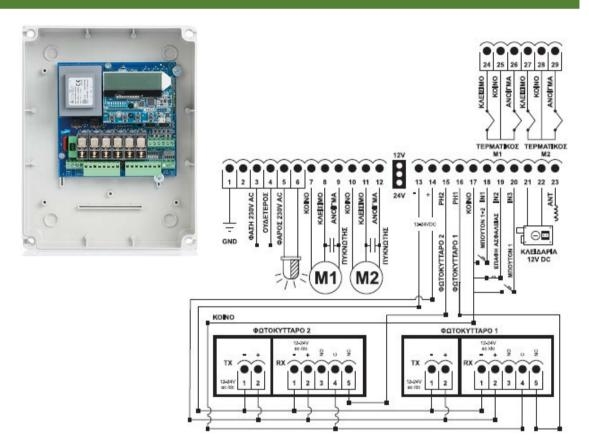
#### LCD control board 2 motors 230 VAC



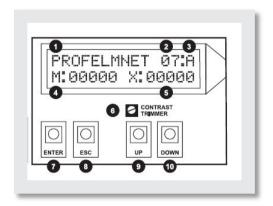
The control board's memory can accept up to 300 remote controls. Transmission frequency 433,92MHz.












The 4114 has an LCD display through which the user can select all the settings and prog ramming of the control board functions, easily and quickly. The us er has the ability to customize the control board as they wish according to the conditi ons of their installation.

The user can use the control board's locking PIN for maximum security.

#### LCD control board 2 motors 24 VDC

The 4150 belongs to the Profelmnet 40 series of control board with LCD display. A combination of technology, innovation and upgraded functions. The 4150 is a control board suitable for the simultaneous operation of 2 motors. It is intended for double sliding or swinging gates, as well as double access control bars 24 VDC.



TECHNICAL CHARACTERISTICS	4150
POWER EUPPLY	24VDC
MAXIMUM MOTOR POWER	400 WATT σύνολο
TRANSMISSION FREQUENCY	433.92 MHz
MAXIMUM NUMBER OF REMOTES	300
LOCKING PIN	✓
ADJUSTABLE TRAVEL DURATION	1-180 sec
PHOTOCELL INPUT	✓
AMBEROSTOP SENSITIVITY	✓
BREAK CHOICE	✓
SLOW MOTION MODE	✓
AUTOMATIC CLOSING	1-180 sec
SAFETY CONTACT	<b>✓</b>
LIGHT	•
OPERATIONAL TEMPERATURE	-20°C + 60°C
SHELL DIMENSIONS	11,9cm X 3.5cm X3cm
















#### LCD control board 2 motors 24 VDC

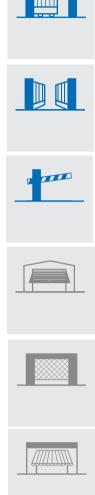


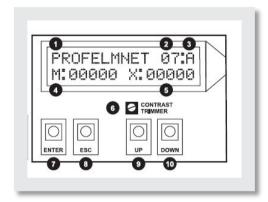
The control board memory accepts up to 300 remote controls. Transmission frequency 433,92MHz.



#### WIRING DIAGRAM







The 4150 has an LCD display through which the user can select all the settings and prog of the control ramming board functions, easily and quickly. The use r has the ability to customize the control board as they wish according to the conditi ons of their installation.

The user the control can use board's locking PIN for maximum security.

\*

Bluetooth control board 1 motor 230 VAC

The 50 series is Profelmnet's complete control board series with BLUETOOTH technology. It is combined with the Profelmnet Easy Tech app, which is available on ANDROID and IOS. Through the Profelmnet Easy Tech app, the user is able to set all control board functions from their mobile phone, tablet or computer.




















TECHNICAL CHARACTERISTICS	5033
POWER EUPPLY	230 VAC
MAXIMUM MOTOR POWER	1200 WATT
TRANSMISSION FREQUENCY	433.92 MHz
MAXIMUM NUMBER OF REMOTES	300
LOCKING PIN	•
ADJUSTABLE TRAVEL DURATION	1-180 sec
PHOTOCELL INPUT	✓
AMBEROSTOP SENSITIVITY	•
BREAK CHOICE	•
SLOW MOTION MODE	•
AUTOMATIC CLOSING	1-180 sec
SAFETY CONTACT	✓
LIGHT	✓
OPERATIONAL TEMPERATURE	-20°C + 60°C
SHELL DIMENSIONS	9.5cm X 4.5cm X13cm



#### Bluetooth control board 1 motor 230 VAC

The EASY TECH application is available on IOS and Android














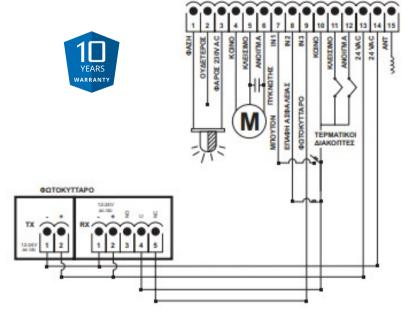




Through the EASY TECH application, the user selects all the settings and programming of the control board functions easily and quickly. The user has the possibility to adapt the control board as they wish according to the conditions of their installation.

The user can use the lock PIN of the control board for maximum security. Easy. Fast. Reliable.

#### **WIRING DIAGRAM**





#### Bluetooth control board 1 motor 24 VDC

The 50 series is Profelmnet's complete control board series with BLUETOOTH technology. It is combined with the Profelmnet Easy Tech app, which is available on ANDROID and IOS. Through the Profelmnet Easy Tech app, the user is able to set all control board functions from their mobile phone, tablet or computer.



TECHNICAL CHARACTERISTICS	5050
POWER EUPPLY	24 VDC
MAXIMUM MOTOR POWER	200 WATT
TRANSMISSION FREQUENCY	433.92 MHz
MAXIMUM NUMBER OF REMOTES	300
LOCKING PIN	<b>✓</b>
ADJUSTABLE TRAVEL DURATION	1-180 sec
PHOTOCELL INPUT	<b>✓</b>
AMBEROSTOP SENSITIVITY	<b>✓</b>
BREAK CHOICE	<b>✓</b>
SLOW MOTION MODE	<b>✓</b>
AUTOMATIC CLOSING	1-180 sec
SAFETY CONTACT	<b>✓</b>
LIGHT	<b>✓</b>
OPERATIONAL TEMPERATURE	-20°C + 60°C
SHELL DIMENSIONS	9.5cm X 4.5cm X13cm

















#### Bluetooth control board 1 motor 24 VDC

The EASY TECH application is available on IOS and Android














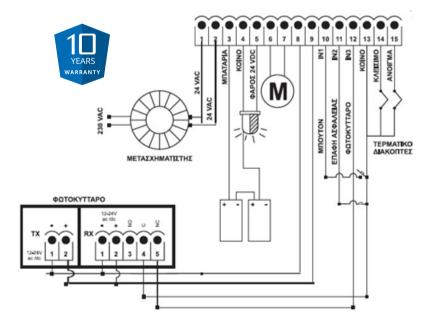




Through the EASY TECH application, the user selects all the settings and programming of the control board functions easily and quickly. The user has the possibility to adapt the control board as they wish according to the conditions of their installation.

The user can use the lock PIN of the control board for maximum security. Easy. Fast. Reliable.

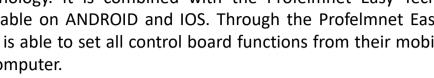
#### **WIRING DIAGRAM**





#### Bluetooth control board 2 motors 230 VAC

The 50 series is Profelmnet's complete control board series with BLUETOOTH technology. It is combined with the Profelmnet Easy Tech app, which is available on ANDROID and IOS. Through the Profelmnet Easy Tech app, the user is able to set all control board functions from their mobile phone, tablet or computer.



















TECHNICAL CHARACTERISTICS	5114		
POWER SUPPLY	230 VAC		
MAXIMUM MOTOR POWER	2400 WATT στο σύνολο		
TRANSMISSION FREQUENCY	433.92 MHz		
MAXIMUM NUMBER OF REMOTES	300		
LOCKING PIN	<b>✓</b>		
ADJUSTABLE TRAVEL DURATION	1-180 sec		
PHOTOCELL INPUT	<b>✓</b>		
AMBEROSTOP SENSITIVITY	<b>✓</b>		
BREAK CHOICE	<b>✓</b>		
SLOW MOTION MODE	<b>✓</b>		
AUTOMATIC CLOSING	1-180 sec		
SAFETY CONTACT	<b>✓</b>		

-20°C + 60°C

11,9cm X 3.5cm X3cm



LIGHT

**OPERATIONAL TEMPERATURE** 

SHELL DIMENSIONS

#### Bluetooth control board 2 motors 230 VAC

The EASY TECH application is available on IOS and Android













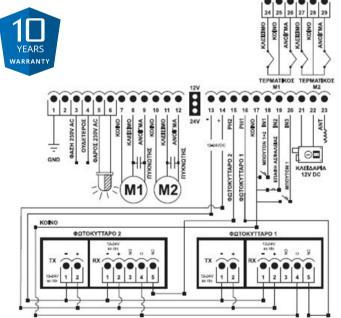




Through the EASY TECH application, the user selects all the settings and programming of the control board functions easily and quickly. The user has the possibility to adapt the control board as they wish according to the conditions of their installation.

The user can use the lock PIN of the control board for maximum security. Easy. Fast. Reliable.

#### WIRING DIAGRAM





#### Bluetooth control board 2 motors 24 VDC

The 50 series is Profelmnet's complete control board series with BLUETOOTH technology. It is combined with the Profelmnet Easy Tech app, which is available on ANDROID and IOS. Through the Profelmnet Easy Tech app, the user is able to set all control board functions from their mobile phone, tablet or computer.







TECHNICAL CHARACTERISTICS	5150	
POWER EUPPLY	24 VDC	
MAXIMUM MOTOR POWER	2400 WATT στο σύνολο	
TRANSMISSION FREQUENCY	433.92 MHz	
MAXIMUM NUMBER OF REMOTES	300	
LOCKING PIN	<b>v</b>	
ADJUSTABLE TRAVEL DURATION	1-180 sec	
PHOTOCELL INPUT	•	
AMBEROSTOP SENSITIVITY	<b>✓</b>	
BREAK CHOICE	<b>✓</b>	
SLOW MOTION MODE	<b>v</b>	
AUTOMATIC CLOSING	1-180 sec	
SAFETY CONTACT	<b>~</b>	
LIGHT	<b>✓</b>	
OPERATIONAL TEMPERATURE	-20°C + 60°C	
SHELL DIMENSIONS	11,9cm X 3.5cm X3cm	

















#### Bluetooth control board 2 motors 24 VDC

The EASY TECH application is available on IOS and Android













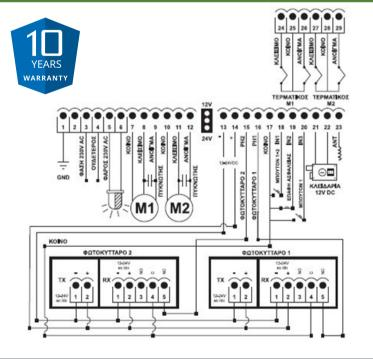




Through the EASY TECH application, the user selects all the settings and programming of the control board functions easily and quickly. The user has the possibility to adapt the control board as they wish according to the conditions of their installation.

The user can use the lock PIN of the control board for maximum security. Easy. Fast. Reliable.

#### WIRING DIAGRAM





#### WiFi Smart & Easy control board 230VAC

6033 control board is the ideal connectivity solution for sliding and swing gates, rolling shutters and barriers that makes access smarter and easier. The user has the possibility to make all the settings of the automation via his mobile phone and also to manage his gate from wherever he is, using the WiFi network.



















TECHNICAL CHARACTERISTICS	6033
POWER EUPPLY	230 VAC
MAXIMUM MOTOR POWER	1200 WATT
TRANSMISSION FREQUENCY	433.92 MHz
MAXIMUM NUMBER OF REMOTES	300
LOCKING PIN	•
ADJUSTABLE TRAVEL DURATION	1-180 sec
PHOTOCELL INPUT	<b>✓</b>
AMBEROSTOP SENSITIVITY	<b>✓</b>
BREAK CHOICE	<b>✓</b>
SLOW MOTION MODE	<b>✓</b>
AUTOMATIC CLOSING	1-180 sec
SAFETY CONTACT	<b>✓</b>
LIGHT	<b>✓</b>
OPERATIONAL TEMPERATURE	-20°C + 60°C
SHELL DIMENSIONS	9.5cm X 4.5cm X13cm

















#### WiFi Smart & Easy control board 230VAC

# CONTROL PANELS

### The installer



- ✓ adjusts the control board from mobile phone
- ✓ shares the device to end user easily and quickly
- √ minimizes the time of installation.
- ✓ provides technical support to customers from everywhere

### The end-user



- ✓ operates the gate from Everywhere
- ✓ sets scenarios and scenes, making the life easier
- √ talks to Google Assistant or Alexa and operates the gate
- ✓ shares the device to the family members or friends easily





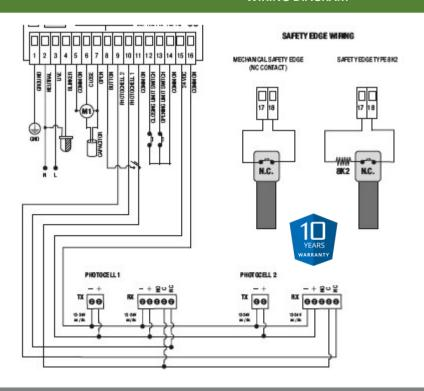








#### WIRING DIAGRAM







#### THE POWER TO MOVE

Easy | Simple | Smart from Everywhere



### **33RS**



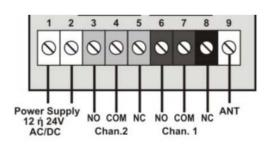


The 33RS is an external single channel receiver. It has a pushon/off function. It accepts up to 300 remotes and has a choice of 12V or 24V AC/DC power supply. Easy programming of controls and high frequency RF control capability.





TECHNICAL CHARACTERISTICS	33RS
POWER SUPPLY	12 η 24V AC/DC
TRANSMISSION FREQUENCY	433.92 MHz
MAXIMUM NUMBER OF REMOTES	300/ channel
OPERATIOAL TEMPERATURE	-20°C + 60°C
SHELL DIMENSIONS	93X62X38 mm



AVAILABLE CODES	PS-33RS	PSR-33RS	PN-33RS
ENCODING	FIXED	ROLLING	ROLLING PN
FREQUENCY	433.92 MHz	433.92 MHz	433.92 MHz
COMPATIBLE REMOTES	PSD - 36T PS - 46T LP-5T	PSR - 15T PSR - 38T PSR - 25T S - 18T PSR - 46T LP-56T	PN - 46T LP-56T

### PSRD-13R

### Single channel 12 or 24V AC/DC



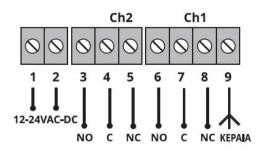
The PSRD-13R is an external open rolling receiver. It is capable of simultaneously accepting Profelmnet and other manufacturers' rolling code remotes. The control board memory is for up to 300 remote controls. Transmission frequency 433,92MHz.







TECHNICAL CHARACTERISTICS	PSRD-13R
POWER SUPPLY	12 η 24V AC/DC
TRANSMISSION FREQUENCY	433.92 MHz
MAXIMUM NUMBER OF REMOTES	300 / channel
OPERATIOAL TEMPERATURE	-20°C + 60°C
SHELL DIMENSIONS	58X34X20 mm



### **34RS**



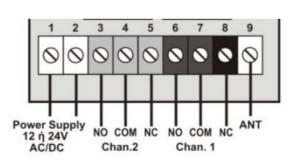


The 34RS is a two-channel external receiver. It has a pushon/off function. It accepts up to 150 remotes per channel and has a choice of 12V or 24V AC/DC power supply.





TECHNICAL CHARACTERISTICS	34RS
POWER SUPPLY	12 η 24V AC/DC
TRANSMISSION FREQUENCY	433.92 MHz
MAXIMUM NUMBER OF REMOTES	150 / channel
OPERATIOAL TEMPERATURE	-20°C + 60°C
SHELL DIMENSIONS	93X62X38 mm



AVAILABLE CODES	PS-34RS	PSR-34RS	PN-34RS
ENCODING	FIXED	ROLLING	ROLLING PN
FREQUENCY	433.92 MHz	433.92 MHz	433.92 MHz
COMPATIBLE REMOTES	PSD - 36T PS - 46T LP-5T	PSR - 15T PSR - 38T PSR - 25T S - 18T PSR - 46T LP-56T	PN - 46T LP-56T

### **WF-17**

#### WIFI receiver




The WF-17 receiver is an external wifi receiver that allows us to manage all the devices in our home using the internet of our mobile phone. By connecting the receiver to the devices we want to operate, using the application of the program, all the commands we want are given through our mobile phone with a single tap, without any charge. The only requirement is our connection to an internet network. Easy to use, simple to connect, adapted to the receiver, can support up to 2 different devices.





TECHNICAL CHARACTERISTICS	WF-17
POWER SUPPLY	100-240V
VOLTAGE	AC 100-250V
CURRENT	16A
WIFI PROTOCOL	WEP WPA/WPA 2
SHELL DIMENSIONS	90X40X25 mm



### **STRIKE**

#### Motor for sliding gate up to 800 kg



STRIKE is an italian motor ,suitable for sliding gates weighing up to 800 kg. It is powerful, silent with an elegant design. Internally, it is made of cast aluminium and bronze gears.



Internally the motor contains the Profelmnet control board system connected, providing all the necessary and more features for the correct operation of the electric sliding gate. It is available in two different models, depending on the weight of the gate. Strike 5 is for sliding gates weighing up to 500 kg and Strike 8 up to 800 kg.

The motor comes with a 6 year warranty.

TECHNICAL CHARACTERISTICS	Strike - 5	Strike -8	Strike -6
MAXIMUM GATE WEIGHT	500KG	800KG	600KG
POWER SUPPLY	230VAC	230VAC	24VDC
POWER	250WATT	350WATT	80WATT
MOTOR SPEED	1400RPM	1400RPM	1600RPM
OPENING SPEED	10,50m/min	10,50m/min	11m/min
MOTOR STRENGTH	350N	440N	300N





### **TRITON**

#### Motor for sliding gate up to 2000 kg



TRITON is the new Profelmnet range of sliding motors suitable for sliding gates weighing up to 2000 kg. It is powerful, silent with an elegant design. Internally it is made of cast aluminium and bronze gears.





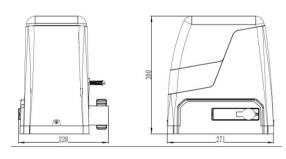
Internally the motor contains the Profelmnet control board system connected, providing all the necessary and more features for the correct operation of the electric sliding gate. It is available in four different models, depending on the weight of the gate.

The motor comes with a 6 year warranty.



TECHNICAL CHARACTERISTICS	Triton - 6	Triton -8	Triton-15	Triton-20	TRITON 8DC
MAXIMUM GATE WEIGHT	600KG	800KG	1500KG	2000KG	800KG
POWER SUPPLY	230VAC	230VAC	230VAC	230VAC	24VDC
POWER	280WATT	370WATT	550WATT	750WATT	170 WATT
MOTOR SPEED	1400RPM	1400RPM	1400RPM	1400RPM	
OPENING SPEED	11-13m/min	11-130m/min	11-13m/min	11-13m/min	16-18m/min
OPERATIONAL TEMPERATURE	-20°C + 70°C	-20°C + 70°C	-20°C + 70°C	-20°C + 70°C	-20oC + 70oC
PACKAGING WEIGHT	15KG	15KG	17KG	18KG	18KG





### **MOVER**

#### Motor for sliding gate up to 1500 kg

MOTOR

MOVER is suitable for sliding gates weighing up to 1500 kg. Power supply 230V AC.



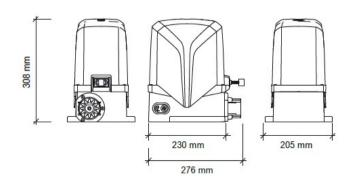


Internally the motor contains the Profelmnet control

board system connected, providing all the ne cessary and more features for the correct operation of the electric sliding gate.

The motor comes with a 6 year warranty.

TECHNICAL CHARACTERISTICS	MOVER 5	MOVER 8	MOVER 15
MAXIMUM GATE WEIGHT	500KG	800KG	1500 KG
POWER SUPPLY	230VAC	230VAC	230VAC
POWER	250WATT	300WATT	600WATT
MOTOR SPEED	1400RPM	1400RPM	1400RPM
OPENING SPEED	8,50m/min	8,50m/min	8,50m/min
MOTOR STRENGTH	350N	440N	1000N



### **NOPTON-2500**

#### Motor for sliding gate up to 2500 kg

NORTON - 2500 is suitable for sliding gates weighing up to 2500 kg. Power supply 230V AC. Oil motor.







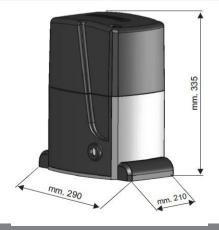


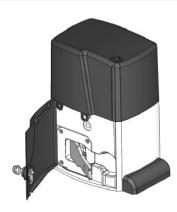
Internally the motor contains the Profelmnet control

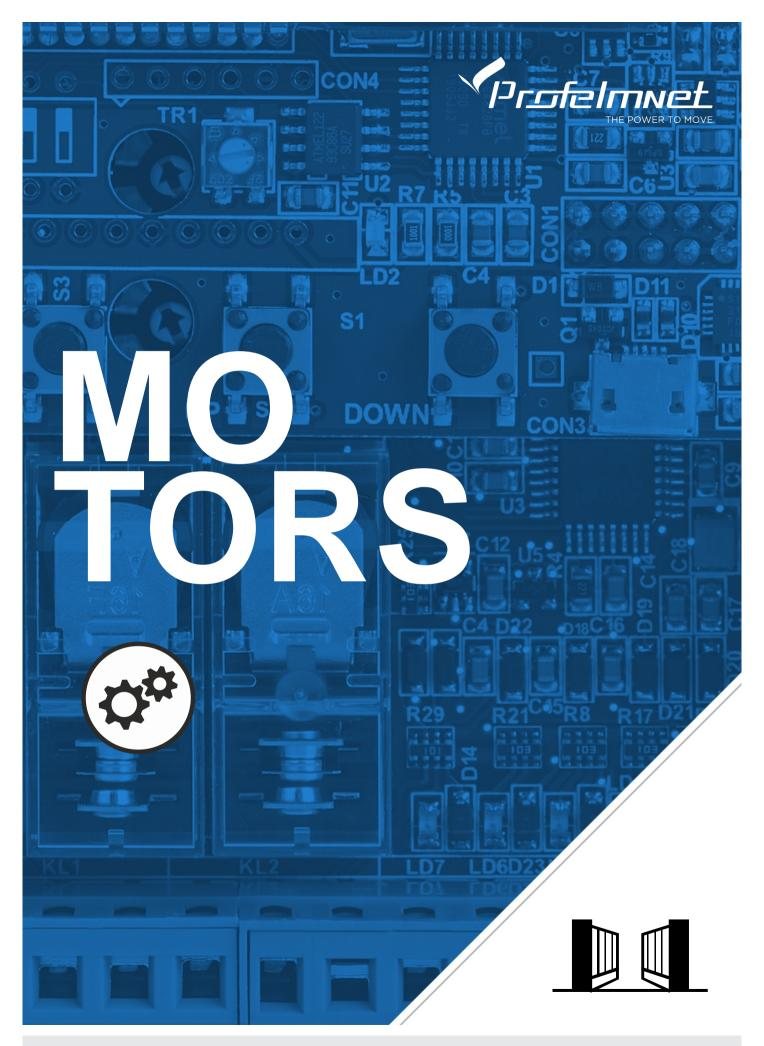
board system connected, providing all the ne cessary and more features for the correct operation of the electric sliding gate.

The motor comes with a 2 year warranty.

TECHNICAL CHARACTERISTICS	NORTON-2500
MAXIMUM GATE WEIGHT	2500 KG
POWER SUPPLY	230VAC
POWER	950WATT
MOTOR SPEED	1400RPM
OPENING SPEED	9,60m/min
MOTOR TYPE	OIL-FREQUENT USE







### **ASTER**

### Motor for opening gate up to 3,50M

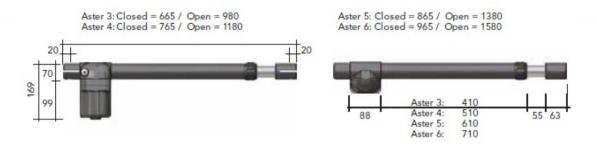




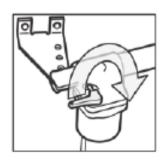
ASTER is an italian motor for opening gates. Easy to install and quiet in operation. It is made of aluminium and has a very easy manual operation.







TECHNICAL CHARACTERISTICS	ASTER-3	ASTI	ER -4	ASTE	ER - 5
MAXIMUM GATE WEIGHT	350KG	350 KG	250KG	250 KG	150KG
POWER SUPPLY	230VAC	230VAC	24VDC	230VAC	24VDC
POWER	280WATT	280WATT	50WATT	280WATT	50WATT
MOTOR STRENGTH	2800N	2800N	2500N	2800N	2500N
MOTOR SPEED	1400RPM	1400RPM	1600RPM	1400RPM	1600RPM
MAX. GATE PANEL	2,00M	2,75M	2,50M	3,5M	3,00M





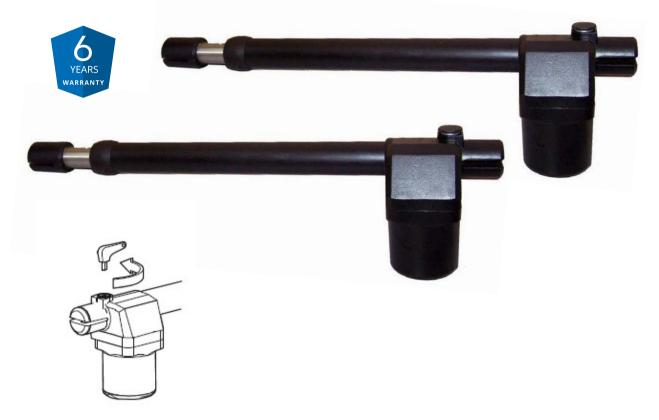


#### Motor for opening gate up to 4,00

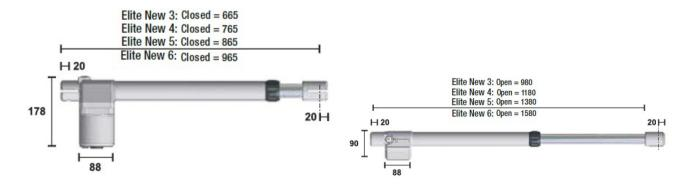




ELITE is an italian motor for opening gates. Easy to install and quiet in operation. It is made of aluminium and has a very easy manual operation.



TECHNICAL CHARACTERISTICS	ELITE-4	ELITE-6
MAXIMUM GATE WEIGHT	350KG	200KG
POWER SUPPLY	230VAC	230VAC
POWER	280WATT	330WATT
MOTOR STRENGTH	2800N	2800N
MOTOR SPEED	2,75M	4,00M



### VERO-400DC



#### 24VDC Motor for swing gate up to 2,50m / leaf

VERO 400 DC is the swing motor for gates up to 2,50 m. It is powerful and easy to install. It is perfect solution to suit most of the residential and commercial swing gates for frequent use. Electromechanical blocked rams, completely in aluminium. In case of power failure, you can unlock the gate through the release key supplied with the motors.





Technical charactreristics	VERO-400DC
GATE WEIGHT	300ΚΙΛΑ
POWER SUPPLY	24VDC
POWER SUPPLY	50WATT
MOTOR FORCE	2800N
MAX LEAF LENGTH	2,50M

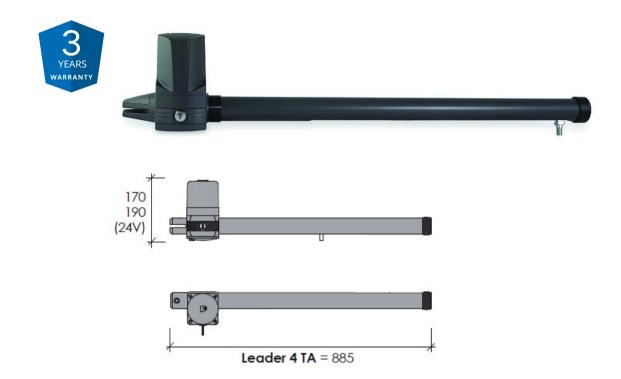
### **LEADER-TA**

#### Motor for opening gate up to 2,75

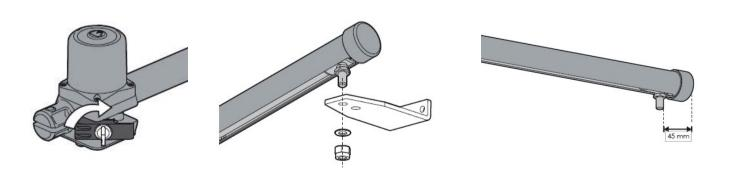




LEADER TA is an italian motor for opening gates. It has a built-in natural stop on the closing. It is made with bronze gears and has an easy manual operation in case of power failure. Powerful, reliable and quiet in operation.



TECHNICAL CHARACTERISTICS	LEADER-TA	
MAXIMUM GATE WEIGHT	300KG	
POWER SUPPLY	230VAC	
POWER	280WATT	
MOTOR STRENGTH	2800N	
MOTOR SPEED	2,75M	



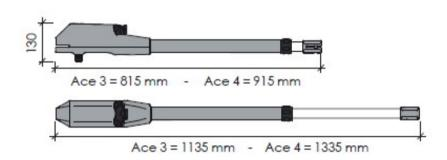
### **ACE - TI**

### Motor for opening gate up to 3,00M

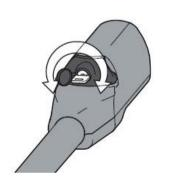


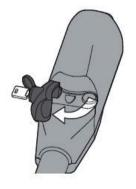
ACE is an italian motor for opening gates. It has no right/left hand direction. Powerful, reliable and quiet in operation.

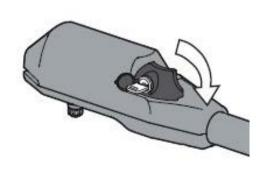




TECHNICAL CHARACTERISTICS	ACE-TI
MAXIMUM GATE WEIGHT	400KG
POWER SUPPLY	230VAC
POWER	300WATT
MOTOR STRENGTH	3000N
MOTOR SPEED	2,75M







### **TORINO**

### Motor for opening gate up to 5,00M

TORINO is an italian motor for opening gates. It has no right / left hand direction. Powerful, reliable and quiet in operation.







TECHNICAL CHARACTERISTICS	TORINO
MAXIMUM GATE WEIGHT	200KG
POWER SUPPLY	230VAC
POWER	300WATT
MOTOR STRENGTH	3000N
MOTOR SPEED	10,7MM/S





### **YDRA 390**

### Hydraulic Motor for opening gate up to 7,00M

YDRA is an italian motor for opening gates. It has no right / left hand direction. Powerful, reliable and quiet in operation. Recommended for intensive use.







TECHNICAL CHARACTERISTICS	YDRA 390
MAXIMUM GATE WEIGHT	200KG
POWER SUPPLY	230VAC
POWER	350WATT
MOTOR STRENGTH	780daN
MOTOR SPEED	1,3 cm/s
OIL	Total 52/AT42



### **ADVANTAGE**

### Motor for hinged gate up to 2.00M

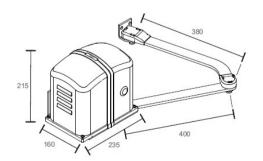




ADVANTAGE is an italian motor for swing gate with integrated arms. It is suitable for gates up to 2m long. It has adjustable integrated electric limit switches to facilitate the adjustment of even the lightest gates. Suitable for special constructions.



TECHNICAL CHARACTERISTICS	ADVANTAGE
MAXIMUM GATE WEIGHT	250KG
POWER SUPPLY	230VAC
POWER	300WATT
MOTOR STRENGTH	280N
MOTOR SPEED	2,00M





### WHEELER

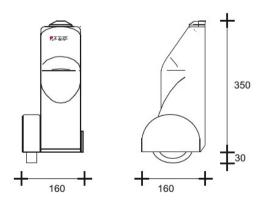
# MOTOR

#### Motor for opening gate up to 2,00M gate panel

Wheeler is an autonomous motor for opening gate. Innovative and simple. Quick and easy to install. Ideal for long, lightweight automatic swing gates or for gates with limited installation space. Suitable for installation on smooth surfaces only, so that the gear movement is possible.



TECHNICAL CHARACTERISTICS	WHEELER
MAXIMUM GATE WEIGHT	150KG
POWER SUPPLY	230VAC
POWER	280WATT
MOTOR STRENGTH	280N
MOTOR SPEED	2,00M



### **SHARK**

### Motor for opening gate up to 3,00M

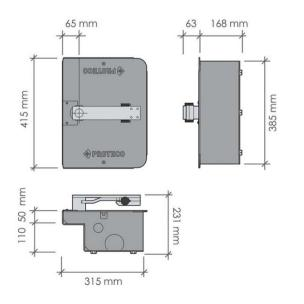





SHARK is an underfloor motor for opening gate. It is made of aluminium, mounted and fully encased in an aluminium box for greater durability over time. Modern design, for unique and contemporary constructions.



TECHNICAL CHARACTERISTICS	SHARK
MAXIMUM GATE WEIGHT	350KG
POWER SUPPLY	230VAC
POWER	300WATT
MOTOR STRENGTH	350N
MOTOR SPEED	3,00M





### **PEGASUS**



#### Motor for overhead garage gate up to 20 square meters


PEGASUS is the Profelmnet motor for one-piece or multi-piece garage gates. Suitable for gates up to 20 square metres and weighing up to 135 kg. Its power supply is 24V with integrated control board.







TECHNICAL CHARACTERISTICS	PEGASUS 1200	PEGASUS 1500
MAXIMUM GATE WEIGHT	125 KG	200 KG
POWER SUPPLY	24VDC	24VDC
POWER	120WATT	150WATT
MOTOR STRENGTH	1200N	1500N
MAXIMUM GATE M^2	15M^2	20M^2



### **SPARK SERIES**



#### Rolling shutter automation for residential or industrial use


Spark series is rolling shutter automation for residential or industrial use. It is suitable for rolling shutters up to 360kg. It contains the unlocking cable that is up to 5m. Integrated limit switches allow precise adjustment of the shutter opening and closing positions. The motor has 2 years guarantee.













AVAILABLE CODES	SPARK 150	SPARK 180	SPARK 360	SPARK 420
MAX GATE WEIGHT	160KG	200KG	300KG	360KG
POWER SUPPLY	230VAC	230VAC	230VAC	230VAC
POWER	520WATT	580WATT	880WATT	1000WATT
MOTOR FORCE	150N	180N	500N	600N
TUBE DIAMETER	Ф40-Ф60	Ф40-Ф60	Ф60-Ф76	Ф60-Ф76

## **KS-01**

#### UNLOCKING SHELL+ INTERGRATED BUTTON










# **KS-02**

**SELECTOR** 





# MOTOR

#### **Tubular Motors**

Kronos tubular motors cover a wide range of applications, such as domestic, industrial blinds & awnings. They are powerful, silent, reliable, with a 6 year warranty of good working order.





CATEGORY:STANDARD						
TECHNICAL CHARACTERISTICS	10N	13N	20N	30N		
TORQUE	10N.m	13N.m	20N.m	30N.m		
ROTATION SPEED	17 RPM	17RPM	17RPM	15RPM		
CONSUMPTION	165WATT	170WATT	178WATT	235WATT		
AXIS DIAMETER	40MM	40MM	60MM	60MM		
MAXIMUM KG	18	23	36	54		
OPERATION TIME	4MIN	4MIN	4MIN	4 MIN		
MAX. ROTATIONS	42	42	25	25		
TOTAL LENGTH	512 MM	512MM	590MM	590MM		

#### **Tubular Motors**



Kronos tubular motors cover a wide range of applications, such as domestic, industrial blinds & awnings. They are powerful, silent, reliable, with a 6 year warranty of good working order.





	CATEGORY: STANDARD	
TECHNICAL CHARACTERISTICS	50N	60N
TORQUE	50N.m	60N.m
ROTATION SPEED	12RPM	12RPM
CONSUMPTION	282WATT	282WATT
AXIS DIAMETER	60MM	60MM
MAXIMUM KG	90	108
OPERATION TIME	4MIN	4MIN
MAX. ROTATIONS	25	25
TOTAL LENGTH	590MM	590MM

#### **Tubular Motors**



Kronos tubular motors cover a wide range of applications, such as domestic, industrial blinds & awnings. They are powerful, silent, reliable, with a 6 year warranty of good working order.





CATEGORY: REMOTE							
TECHNICAL CHARACTERISTICS	50N R	50N RM	120 RM				
TORQUE	50N.m	50N.m	120N.m				
ROTATION SPEED	12RPM	12RPM	9RPM				
CONSUMPTION	230WATT	230WATT	365WATT				
AXIS DIAMETER	60MM	60MM	76MM				
MAXIMUM KG	108	108	216				
OPERATION TIME	4MIN	4MIN	4MIN				
MAX. ROTATIONS	22	21	24				
TOTAL LENGTH	634 MM	704MM	762MM				

#### **Tubular motors**

MOTOR

They have terminal switches and have a 230V power supply. They are available in a variety of types and sizes, depending on their intended use. Simple, crank or remote-controlled. Their distinctive colour makes them unique.





	CATEGORY:MANUAL								
TECHNICAL CHARACTERIST ICS	30N MAN	50N MAN	60N MAN	80N MAN	100N MAN	120N MAN	140N MAN	230N MAN	300N MAN
TORQUE	30N.m	50N.m	60N.m	80N.m	100N.m	120N.m	140N.m	230N.m	300N.m
ROTATION SPEED	15 RPM	12RPM	12RPM	12RPM	12RPM	12RPM	7 RPM	12 RPM	9 RPM
CONSUMPTION	235WATT	282WATT	310WATT	370WATT	411WATT	450WATT	465WATT	1027	1027
AXIS DIAMETER	60MM	60MM	60MM	76MM	76MM	76MM	76MM	100MM	100MM
MAXIMUM KG	54	90	108	144	180	216	252	414	540
OPERATION TIME	4 MIN	4MIN	4MIN	4MIN	4MIN	4MIN	4MIN	4MIN	4MIN
MAX. ROTATIONS	15	15	15	36	36	36	36	22	22
TOTAL LENGTH	625MM	625MM	625MM	675MM	675MM	675MM	675MM	490MM	526MM

# **KRONOS-series**

### **WIFI Tubular Motors**



Kronos Wifi remote tubular motor is the unique solution for rolling shutter and awnings, supported by Tuya Smart application. It is powerful, easy to install and competely noiseless. It has 6 years quarantee. It is for axis  $\Phi$ 60 and its motor torque is up to 20N. They are available adapter for various size of axis.



You can operate the rolling shutters or awnings by the smartphone or taplet from anywhere.



### **CATEGORY: WIFI REMOTE TUBULAR MOTORS**

AVAILABLE CODES	20N	30N	50N
TORQUE	20N.m	30N.m	50N.m
ROTATION SPEED	15 RPM	15RPM	12RPM
CONSUMPTION	153WATT	205WATT	230WATT
AXIS DIAMETER	60MM	60MM	60MM
MAXIMUM KG	36	54	90
OPERATION TIME	4 MIN	4MIN	4MIN
MAX. ROTATIONS	15	15	12
TOTAL LENGTH	514MM	684MM	630MM

# **PRE-015**

### 15 channel remote

Elegant, easy to use and with a unique design. It has 15 different channels for wireless control of 15 different zones.









### **TECHNICAL CHARACTERISTICS**

- Battery 3V, type 2430
- Compatible with Profelmnet 3025 control board
- Frequency 433,92MHz

# PRE-15 timer

### 15 channel control with timer

15 channel management control. The user has the ability to set specific hours days, weeks that the rolling shutters will be operating



- Battery 3V, type 2430
- Compatible with Profelmnet 3025 control board
- Frequency 433,92MHz

# **PRE-015**

### 15 channel remote

Elegant, easy to use and with a unique design. It has 15 different channels for wireless control of 15 different zones.









### **TECHNICAL CHARACTERISTICS**

- Battery 3V, type 2430
- Compatible with Profelmnet 3025 control board
- Frequency 433,92MHz

# **PRE-15 timer**

### 15 channel control with timer

15 channel management control.

The user has the ability to set specific hours, days, weeks that the rolling shutters will be operating







- Battery 3V, type 2430
- Compatible with Profelmnet 3025 control board
- Frequency 433,92MHz

# PRE-015 WALL

### 15-channel wall-mounted remote

Elegant, easy to use and with a unique design. It has 15 different channels for wireless control of 15 different zones.











### **TECHNICAL CHARACTERISTICS**

- Battery 3V, type 2430
- Compatible with Profelmnet 3025 control board
- Frequency 433,92MHz

# PRE-05 timer

### 5-channel wall-mounted control with timer

Wall control, 5 channel management. The user has the possibility to set specific hours, days, weeks that the rolls will be operating.





- Battery 3V , type 2430
- Compatible with Profelmnet 3025 control board
- Frequency 433,92MHz
- Dimension 80 mm X 80 mm

# **RR-04**

# **OP**

# 2 channel socket control board

Supports 2 tubular motors up to 50 Nm. Compatible with the 15-channel remote PRE-15.

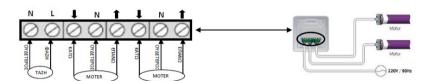




### **TECHNICAL CHARACTERISTICS**



- •Dimensions 80mm X 80 mm
- Frequency 433,92MHz



# **SFTB-D**

2-channel button



# **RR-17**

# Air Sensor

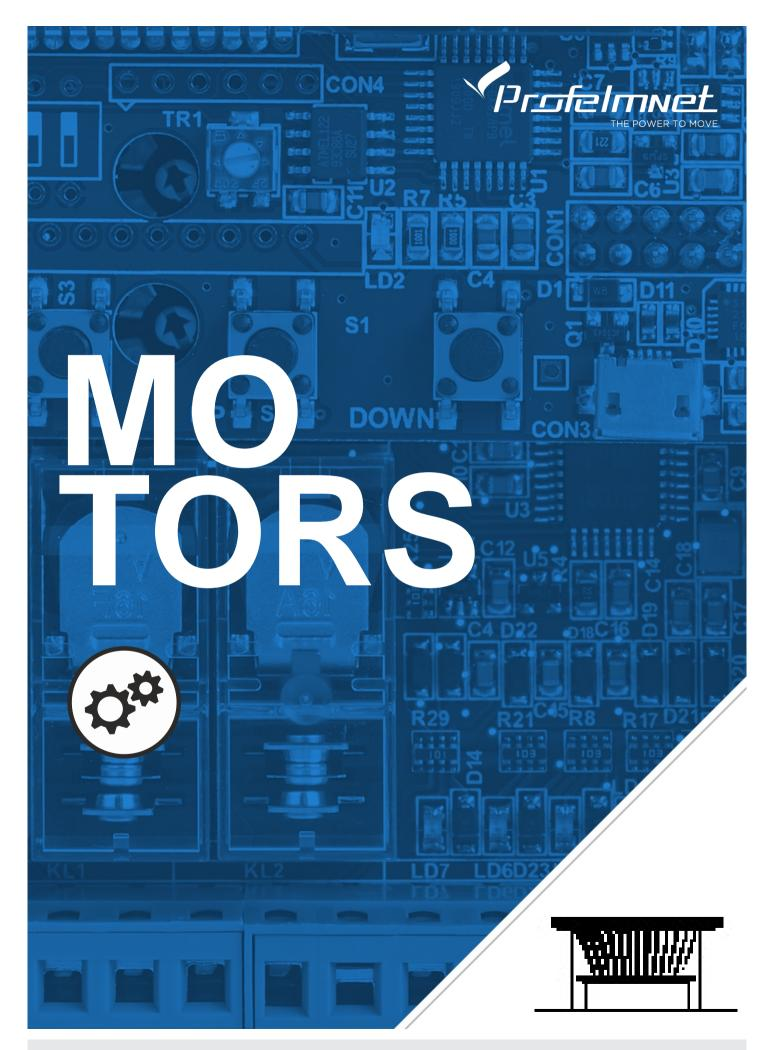








- Dimensions 80mm X 80 mm
- •Frequency 433,92MHz



# **HECTOR**

# MOTOR


# **Pergola Motor**

New motor for pergola. Power supply 24vdc and speed 10mm/s. Length 180mm, watertight. Ideal solution for the remote-controlled pergola.





TECHNICAL CHARACTERISTICS	HECTOR-650	HECTOR-1000
SPEED	10mm/s	8mm/s
POWER SUPPLY	24VAC	24VAC
LENGTH	180mm	180mm
MOTOR STRENGTH	650N	1000N
PROTECTION	IP65	IP65



# **FAST-PARK SERIES 24V**

# MOTOR

# Intensive use road barrier 24V up to 6M

Fast-Park 24V is strong and durable. It has a compact design, an attractive appearance and delivers a low noise, safe and reliable performance. The drive parts have a steel body structure. The power supply is 24V for intensive use. Suitable for residential, commercial and industrial car parks. Suitable boom up to 6M adjustable.











with fence boom up to 4,50M

AVAILABLE CODES	FAST-PARK 24V	FAST-PARK LED 24V	FAST-PARK FOLDING 24V	FAST-PARK FENCE 24V
TYPE OF BOOMS	UP TO 6M	UP TO 4,50M	UP TO 6,00M	UP TO 4,50M
POWER SUPPLY	24VDC	24VDC	24VDC	24VDC
POWER	100WATT	100WATT	100WATT	100WATT
ROTATIONS/ DAY	5.000.000	5.000.000	5.000.000	5.000.000
OPENING TIME	1,8 sec-3 sec 3 sec -6 sec			

# **GOLD-PARK**

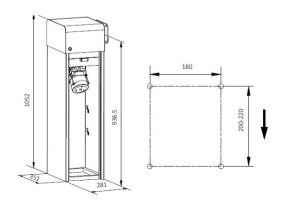
# Traffic barrier up to 6M pole

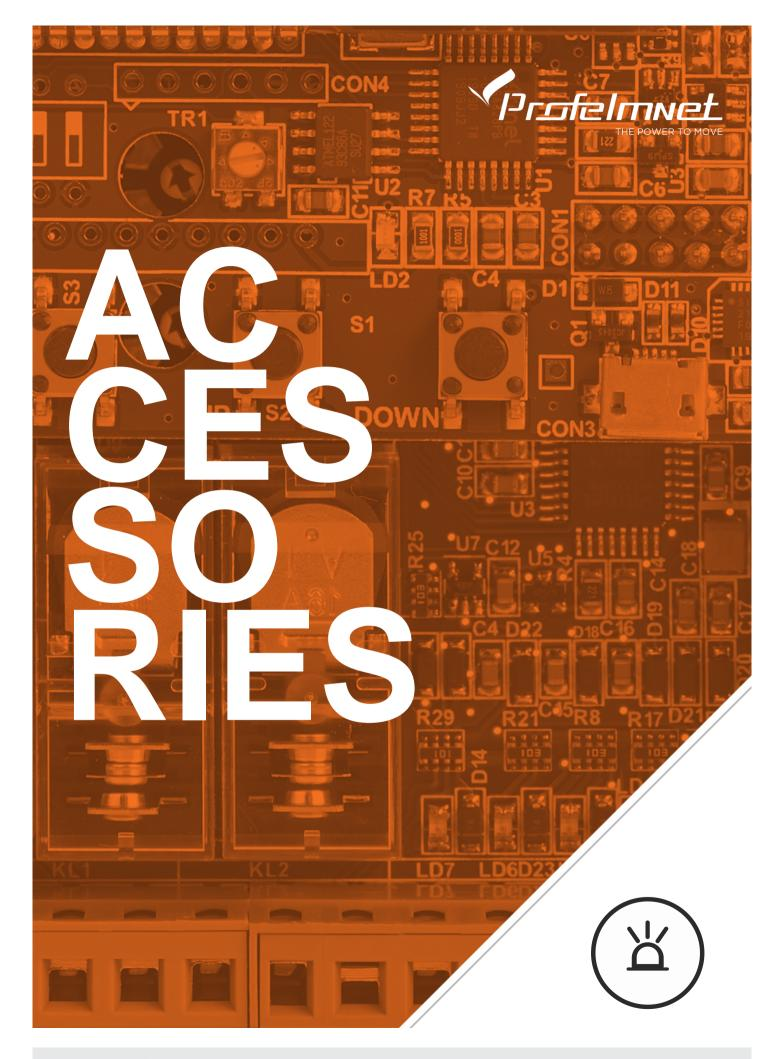
MOTOR

Gold-Plus is the barrier of Profelmnet. Made of steel, silent, easy to install and resistant to time. Available with 4 and 6 meter pole. It has a crank handle for manual operation in case of power failure.



TECHNICAL CHARACTERISTICS	GOLD-PARK	GOLD-PARK SPEED
AVAILABLE POLE	UP TO 6M	UP TO 3.60M
POWER SUPPLY	230VAC	230VAC
POWER	150WATT	150WATT
ROTATIONS/ DAY	3600	8640
OPENING TIME	5,5 SECONDS	2 SECONDS





# **IR-30**

# Wired photocell up to 10 meters

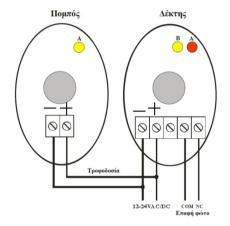


The IR-30 is a wired photocell for distances up to 10 meters. Powered by 12-24VAC/DC control board, it is a simple, easy to use and reliable solution.



### **TECHNICAL CHARACTERISTICS**

- Power Supply 12-24V AC/DC
- Waterproof
- Dimensions 49.2 x 76 x 21.6 mm



# **IR-51**

### Battery photocell up to 12 meters

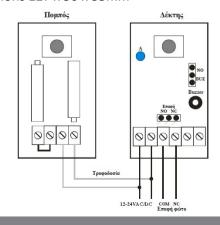
IR-51 is a battery operated photocell for a distance of up to 12 meters. It has the minimum possible consumption since it requires 2 AA batteries to operate. It can also be connected by cable, depending on the requirements of the installation. It is powered by the control board with 12-24 VAC/DC. It has an audible indicator that indicates the operating status of the photocell.







- Power Supply 12-24V AC/DC
- Waterproof
- Dimensions 127 x 50 x 35mm



# **IR-3000**



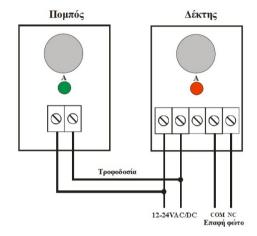
The IR-3000 is a wired photocell for distances up to 30 meters. Powered by the 12-24VAC/DC control board.





### **TECHNICAL CHARACTERISTICS**

- Power Supply 12-24V AC/DC
- Waterproof
- Dimensions 59 x 87 x38 mm



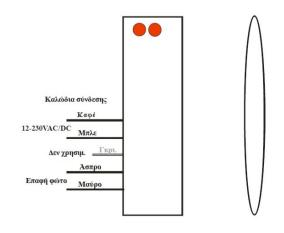
# **IR-1000**

## Reflection photocell up to 10 meters

The IR-1000 is a photocell with a reflector. It is suitable for covering a distance of up to 10 meters. It is powered by 12-230 VAC/DC from the control board.

# 2 YEARS WARRANTY

- Power Supply 12-230 V AC/DC
- Waterproof
- Dimensions 20 x 63 x39 mm



# **PB-1500**

# Reflection photocell up to 15 meters

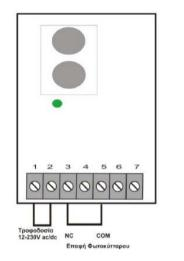


The PB-1500 is a reflection photocell for distances up to 15 meters. It is powered by 12-24VAC/DC control board.



### **TECHNICAL CHARACTERISTICS**

- Power Supply 12-24V AC/DC
- Waterproof
- Dimensions 59 x87 x38 mm





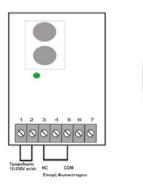
# **PBP-1000**

### Photocell reflection up to 10 meters

The PB-1000 is a reflection photocell for distances up to 10 meters. It is powered by 12-230VAC/DC control board. It has filters in its lens against UV radiation, easily detecting metallic obstacles.



- Power Supply 12-24V AC/DC
- Waterproof
- Dimensions 59 x87 x38 mm



# **Ground Lock**

# Ground lock for opening gate

Electric ground lock 12V, vertical mounting.







# Middle Lock

Lock for opening gate with mechanical button

Electric lock for opening gates. Horizontal mounting,. 12V power supply.





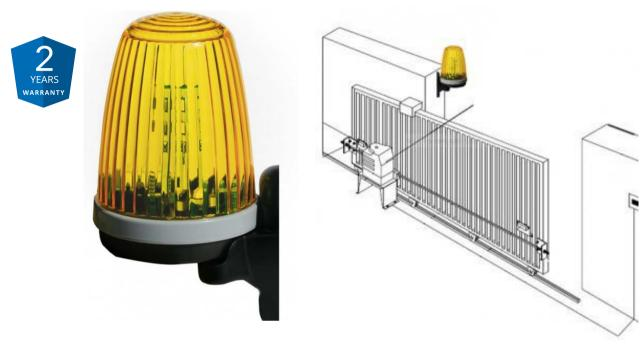


# **Flashlamp**

### Beacon with antenna 12-230 VAC



LED beacon with integrated antenna. Choice of Beacon or Constant Light with short circuit breaker.



# Ledflash

### Beacon with antenna 24-230 VAC

LED beacon with integrated antenna. Choice of Beacon or Constant Light with short circuit breaker.





# **PC-30**



The PC-30 is an access control keypad for external use. It can work with magnetic cards.



# **PP-87**

# **Reader Keypad**

The PP-87 is an access control keypad for external use. It can be operated either by keypad code or magnetic cards





### **TECHNICAL CHARACTERISTICS**

- Power Supply 12 VDC
- Dimensions:137 x85 x 29mm
- Use of 4-digit PIN

• Relay contact NO NC

# **KEY-98**



# Wireless keypad



### **TECHNICAL CHARACTERISTICS**

- •2-channel
- •Level of waterproof IP64
- Rolling Code



# **External Antenna**

External Antenna 433,92MHz



# **Magnetic Loop**



The magnetic node is a device that detects any metal object that passes through it. It is placed under the ground and identifies the metal object by giving the corresponding command to the control board system. It is usually used in access barriers or traffic lights.







### **TECHNICAL CHARACTERISTICS**

- Power Supply 220VAC
- Relay Contact NO NC

# **Safety Contact**

Safety contact for garage gates and traffic bars.

- •2,5m cord
- 2,5m aluminum frame
- Rubber profile 25 mm high





**Every Gate** 



24/7 Support

**10-Year Warranty** 

www.profelmnet.com